Storm Proofing Your Boat Gear And Crew: The Ultimate Guide to Staying Safe and Dry in Rough Seas



Storm Proofing your Boat, Gear, and Crew

by Cap'n Fatty Goodlander

★ ★ ★ ★ ★ 4.8 out of 5 Language : English File size : 11867 KB Text-to-Speech : Enabled Screen Reader : Supported Enhanced typesetting: Enabled Word Wise : Enabled Print length : 396 pages : Enabled Lending



When you're out on the water, there's always the potential for bad weather. That's why it's important to be prepared for anything, especially if you're planning on sailing in rough seas.

This guide will teach you everything you need to know about storm proofing your boat, gear, and crew. We'll cover everything from securing your vessel to protecting your electronics and supplies.

Securing Your Vessel

The first step to storm proofing your boat is to secure the vessel itself. This means making sure that everything is properly tied down and that there are no loose objects that could become projectiles in high winds.

Here are some tips for securing your boat:

- Tie down all loose gear, including sails, lines, and fenders.
- Close and secure all hatches and portholes.
- Secure the anchor and rode.
- If you have a bimini or dodger, make sure it is securely attached.
- If you are in a marina, tie your boat to the dock as securely as possible.

Protecting Your Gear

Once you've secured your boat, it's time to protect your gear. This includes everything from your electronics to your supplies.

Here are some tips for protecting your gear:

- Store all electronics in waterproof cases or bags.
- Pack all supplies in airtight containers.
- Secure all loose items, such as tools and spare parts.
- Cover your boat with a tarp or canvas to protect it from the elements.

Protecting Your Crew


Last but not least, it's important to protect your crew. This means making sure that everyone is wearing proper clothing and that they have a safe place to stay in the event of a storm.

Here are some tips for protecting your crew:

- Make sure everyone is wearing proper clothing, including waterproof jackets and pants.
- Designate a safe place for everyone to stay in the event of a storm,
 such as the cabin or a cockpit enclosure.
- Have a plan in place for what to do if the weather turns bad.
- Make sure everyone knows how to use the safety equipment on board.

By following these tips, you can help to storm proof your boat, gear, and crew. This will give you peace of mind knowing that you're prepared for anything, no matter what the weather brings.

For more information on storm proofing your boat, please consult with a qualified marine professional.




Storm Proofing your Boat, Gear, and Crew

by Cap'n Fatty Goodlander


★ ★ ★ ★ 4.8 out of 5 Language : English File size : 11867 KB : Enabled Text-to-Speech Screen Reader : Supported Enhanced typesetting: Enabled Word Wise : Enabled Print length : 396 pages Lending : Enabled





Unveil the Rich Tapestry of Rural Life: Immerse Yourself in 'Still Life with Chickens'

Step into the enchanting pages of "Still Life with Chickens", where the complexities of rural life unfold through a captivating tapestry of language and imagery....



Unlocking the Depths of Cybersecurity: An In-Depth Look at Dancho Danchev's Expertise

In the ever-evolving landscape of cybersecurity, where threats lurk behind every digital corner, it becomes imperative to seek the guidance of experts who navigate...